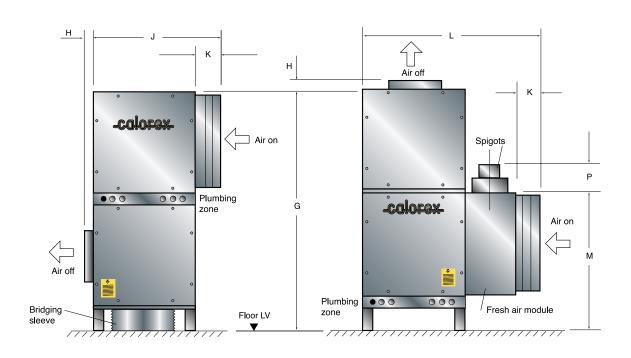
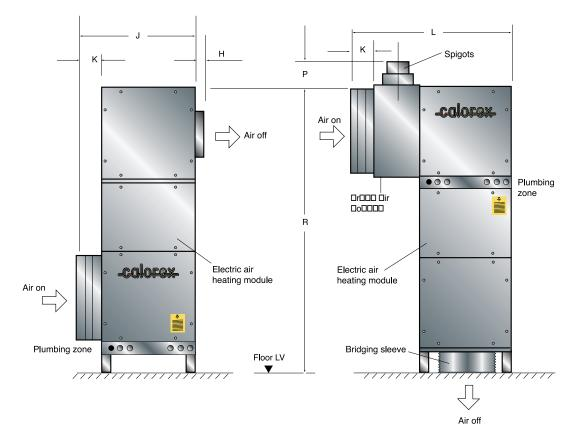


Variheat Series 3 - A Typical vertical configurations - physical dimensions.





Variheat Dimensions (in mm)

Model	G	Н	J	K	L	M	Р	R	Width
1200	1734	60	945	160	1300	940	186	2503	698

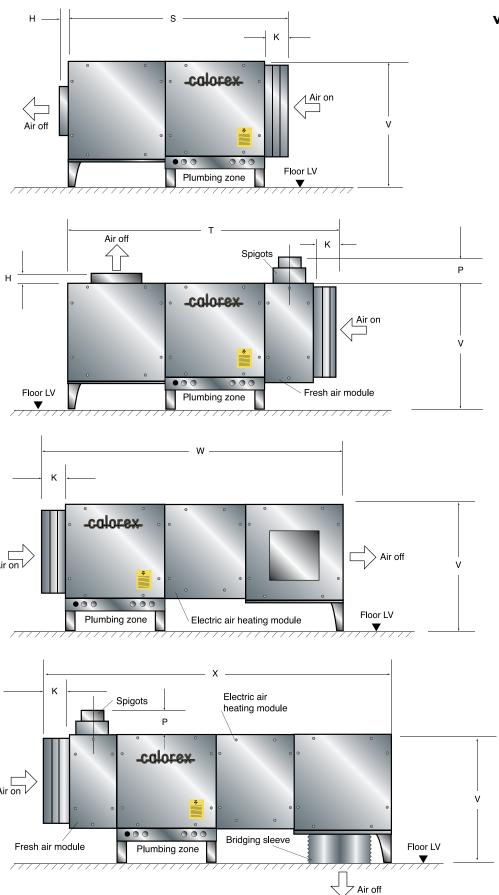
Note: Dimensions exclude the control panel

Note: Versions shown are only a sample of the vast number of options available. Please enquire.

A bridging sleeve is provided with all bottom oulet versions. Spigots for fresh air and exhaust are both 225mm diameter.



Variheat Series 3 - A Typical horizontal configurations - physical dimensions.



Variheat Dimensions (in mm)

Model	1200
н	60
K	160
Р	186
S	1718
Т	2073
V	940
W	2488
X	2843
width	800

Note: Dimensions exclude the control panel

Note: Versions shown are only a sample of the vast number of options available. Please enquire.

A bridging sleeve is provided with all bottom oulet versions. Spigots for fresh air and exhaust are both 225mm diameter.



Variheat 1200 Series 3 Specifications

Main Fan / Re-circulating							
Re-circulating air flow - nominal (m³/hr)	3500						
Maximum external static pressure (Pa)	290						
Optional Fresh Air							
Air flow- stepped control (m³/hr)	900						
Maximum external static pressure (Pa)	100						
Dehumidification Duty (I/hr) @29°C/60% rh							
Total Duty By Heat Pump	8.8						
Heat To Air (kW)							
Via Heat Pump	10						
Via LPHW @ 82°C *	24						
Maximum Available Heat To Air *	34						
Heat To Pool Water (kW)							
Via Heat Pump	10						
Via LPHW @ 82°C	30						
Maximum Available Heat To Water	40						
Electrical & Sound Data **							
Typical Power Consumed (kW)	3.6						
Max Fuse Required 1ph (Amp) Class C	42						
Max Fuse Required 3ph (Amp) Class C	25						
Noise level @ 3m (dbA)	70						

Plumbing Requirements (where fitted)

Pool Water Connections

Pool Water Flow rate (I/min) +/-10%

LPHW (Boiler) Connections (mm)

LPHW (Boiler) Flow Rate (I/min)

LPHW (Boiler) Flow Rate (I/min)

Condensate Drain

Recommended Boiler Output (kW) *

Recommended Boiler Output (kW) *

I" BSPM

33

I" BSPM

22 for air heating only

30 for air & water heating

3/4" BSPM

25 for air heating only

55 for air & water heating

- * Electric air heating facility is available as an option. The Electric heating module can be provided with 6kW or 12kW or 18kW capacity.
- ** Where an Electric air heating option is fitted, supply and fuse capacities will vary accordingly.