



Cabinet with a modern design













## Benefits of AstralPool Hot Tubs

### Water and Health

The effects of water through hydromassage can treat pain and relax the most sensitive parts of the body.

## Stress reduction guaranteed

A good emotional balance is achieved through the chromatherapy, music therapy and aromatherapy systems.

## A new living space

Enjoy a unique moment, of peace and relaxation, and special moments with your partner, family or friends.

## Unique experiences

Have a spontaneous relaxing evening, enjoy the benefits of a vigorous massage after playing sports, enjoy a massage at home every day of the week, immerse yourself in the sound of the flowing water...

## European Manufacturing and Warranty

AstralPool has been designing and manufacturing hot tubs for 30 years. The designs of the hot tubs are constantly updated so that they always offer the best comfort and improve your quality of life.



Components



Acrylic



Frame



## Hydromassage

A massage designed for each specific part of your body



### Localised pressure massage

This type of massage offers continuous pressure on a specific part of the body, eliminating any muscle contractures.



#### Anti-stress rotation massage

Performs a circular motion with its rotary jet. Ideal for combating the stresses caused by poor posture or occasional strains.



#### Draining rotation massage

Thanks to the impact of the water on the body, it creates a lipoactive and body-firming effect on the



#### Air massage

The air bubbles have a relaxing effect on all of the muscles in the body.



#### Reflex foot massage

Foot massages help to alleviate muscle and joint pains. This type of application produces a pleasurable sensation and helps you to sleep.



### blue connect plus

### Advanced technology connected to your smartphone

Blue Connect Plus is a smart hot tub water analyser. about the number of products available for your hot tub. All from your smartphone.



## Energy efficiency

## EcoSpa, the best thermal insulation for your hot tub

The EcoSpa option is a vital element that has a direct impact on the hot tub's maintenance costs. EcoSpa insulation helps to retain heat and reduce the number of hours of operation of the electric heating. A properlyinsulated hot tub uses less electricity. By combining the use of an isothermal cover with the EcoSpa system, you can keep the power consumption of your hot tub down to as little as €20 per month.

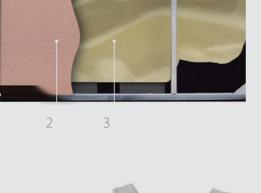
### An efficient European hot tub:

With EcoSpa, to keep the water at 37° 5.28 kWh Without EcoSpa, to keep the water at 37° 10.80 kWh



1 Heavy duty ABS base. 2 Second insulation layer and acoustic insulation. **3** Polyurethane thermal insulation layer with a density


4 Insulating cover with a thickness of 100 to 130 mm.




## Nordic Insulation System

The NORDIC INSULATION SYSTEM is the insulation system designed for cold environments that ensures the improved energy efficiency of your hot tub.

The NORDIC INSULATION SYSTEM consists of 10 mm of insulating material, composed of 5 layers. This insulating layer is on the sides and curves of the cabinet, creating an insulating air chamber inside it. The insulating layer that surrounds the entire cabinet is 10 mm thick, with material composed of 5 layers:



- 3 FONEX non-cros
- 4 RC9 Foam + Low Density Polyethylene (w.





## An entertainment centre

### Chromatherapy

Chromatherapy is the name of the non-conventional medicine which seeks to treat ailments and diseases with colours.

It has a biological and psychological effect. The coloured light uses physiological stimulus to stimulate spontaneous responses from the body.




## Wifi Spa Control

The Balboa Wifi Spa Control is an application for your smart device (Android ™ or iPhone ®) which allows you to access your hot tub via the internet, wherever you are; whether you are at home or anywhere else, all that you need is a 3G, 4G or WiFi connection to be able to control your hot tub from your mobile phone or tablet.

With the Wifi Spa Control application, you can make sure that your hot tub is ready whenever you want to have a soak. Instead of having to go outside and press the buttons on the panel, the application allows you to start up the bath and change the settings of your hot tub from your mobile phone or tablet.

The application provides a complete control interface that allows you to set the temperature, activate the massage pumps and even set the filtration cycles.



## Aroma therapy

It provides real healing properties and completes the range of benefits created by the hot tub. The natural aromas are released from the hot tub, achieving harmony and balance.



## Music therapy

Music therapy seeks to use the properties and sound of the music to help achieve a balance of body and mind.



The benefits of the Ultraviolet system are:

- It guarantees fresh, clean and clear water
- Efficient and safe disinfection of water
- •The combined chlorine is degraded by the UV-C light
- It protects the water from germs
- It keeps the formation of mould, bacteria and algae
- It can reduce the use of chlorine and other chemicals by up to 80%
- It avoids the smell of chlorine and prevents irritation of the skin and eyes (red eyes)
- It is more environmentally friendly than traditional methods

With this system, your hot tub will have a clean and automatic system that eliminates bacteria, mould and algae and will protect your hot tub from germs without any kind of maintenance.

## Our range of hot tubs

## Essential Range

The Essential range seeks to balance functionality, performance and cost.



## Ocean Dreams Range

A range of hot tubs designed for the most demanding user. Ergonomic hot tubs with high performance and configuration options.

## Inground range

Our Inground hot tubs for private use are hydrotherapy systems designed to be built into the ground. They also come with a filtration system and sand filter.





## Swimspa Range

Swimspas are small residential pools. Versatile, powerful and compact. A health and wellness center available all year round.

### Commercial Range

Hot tubs designed for commercial premises such as gyms, wellness centres, hotels etc. A large range of options and finishes that meet every need. Hot tubs with an acrylic and mosaic finish.



## Ocean Dreams Range



BENEFITS

### Touch Panel

The TOUCH PANEL is a model that features an outstanding modern and minimalist design.
The screen is made from high-quality materials with strong impact resistance and it is compatible with all Balboa control systems. The TOUCH PANEL button panel is intuitive and easy to use, offering a user-friendly experience, with various options to control the hot tub.

### Chromatherapy centre

Carry out your chromatherapy sessions in the hot tub. The hot tub has 5 LED lights that light up the interior of the hot tub. Each of the hot tub's external controls light up in sync with the interior of the hot tub.



## High performance system

Each of the massage pumps has been designed to achieve maximum power and optimal consumption.

The hot tub has two powerful massage water pumps that feed the hot tub's 52 jets and 2 waterfalls and the 14 air relaxation nozzles.



## Cabinet with a modern design

A sleek, even and screwless cabinet. The modern look of the Atlantida 70 Hot Tub cabinet is sure to impress. It is available in 4 different colours: Graphite, Thunder, Creek and Butterfly.



## Atlantida 70 Hot Tub

Our leading model

#### OCEAN DREAMS RANGE





Technical









-	999	8	396 9
Na a		_	961.9
0000		-	366
80		5	555

recrimeat						
Information						19
IIIIOIIIIatioii						
	PURE	NEW ART	EVOLUTION 70	ATLANTIDA 70	DA CIFIC 70	OCEAN 70
	68450	68449	EVOLUTION 70 32474	ATLANTIDA 70 62399	PACIFIC 70 69130	OCEAN 70 69863
General Specifications	00430	00449	324/4	02399	09130	09003
Dimensions (± 1 cm)	220 x 220 x 78	220 x 220 x 78	233 x 233 x 91	216 x 216 x 90	216 x 216 x 90	216 x 167 x 74
			5 (3 / 2)			
Positions (Seats / Loungers)	4 (4 / -)	5 (3 / 2)	5 (3 / 2)	5 (3 / 2)	6 (5 / 1)	3 (1 / 2)
Acrylic Colour						
,						
	44-\	White	44-White	59-Sterling 72-Cameo Pearl	64-Pearl Shadow 46-Blue Marble	27-Silver
				GENERAL		
Cabinet Colour						
	Solid Sur	face White		Graphite Thunder	Creek Butterfly	
Without Cabinet	-	-	Optional	Optional	Optional	Optional
Characteristics			Optional	Ориона	Орнопа	Орнопаг
ECOSpa double thermal insulation	Yes	Yes	Optional	Optional	Optional	Optional
Nordic Insulation System	Optional	Optional	Optional	Optional	Optional	Optional
Bluetooth 4.1 audio system	Optional	Optional	Optional	Optional	Optional	Optional
Lumiplus chromatherapy LED	Yes	Yes	Yes	Yes	Yes	Yes
Stainless steel jets	Yes	Yes	Yes	Yes	Yes	Yes
Stainless steel bar	-	-	Yes	Yes	Yes	Yes
Wifi Spa Control	Optional	Optional	Optional	Optional	Optional	Optional
Blue Connect	-	Optional	Optional	Optional	Optional	Optional
Features	-		Ориона	Optional	Optional	Ориона
Stainless steel jets	27	28	56	52	51	42
Air nozzles	12	14	16	14	10	-
Waterfalls	-	-	-	2	2	-
Headrests	2	3	3	3	3	3
Control Spa	Touch Panel	Touch Panel	Touch Panel + Auxiliary	Touch Panel	Touch Panel	Touch Panel
Disinfection system	U.V.	U.V.	U.V.	U.V.	U.V.	U.V.
Aroma therapy	Yes	-	Yes	Yes	Yes	-
Chromatherapy	5 Leds + Illuminated Accessories					
Frame and Cover						
Heavy duty metal frame	Yes	Yes	Yes	Yes	Yes	Yes
Insulating ABS base	Yes	Yes	Yes	Yes	Yes	Yes
Isothermal cover	Yes	Yes	Yes	Yes	Yes	Yes
Equipment						
Filtration pump	200 W					
Massage pump	1,8 kW / 2 HP	1,8 kW / 2 HP	2 x 2,2 kW / 3 HP	2 x 1,8 kW / 2,5 HP	2 x 1,8 kW / 2,5 HP	2,2kW / 3 HP
Air massage pump	1.150 W	1.150 W	400 W	400 W	400 W	-
Electric heating	3 kW					
Electrical power and Capacity						
Low amp power required (W)	3.400 W	3.400 W	5.200 W	4.400 W	4.400 W	3.400 W
Power required (A) at 230 V	14,6 A	14,6 A	22,4 A	19,1 A	19,1 A	14,6 A
Voltage 230 V	Yes	Yes	Yes	Yes	Yes	Yes
Water capacity	975	975	1.610	1.138	1.138	780
Weight of hot tub (Empty/Full)	450 kg / 1.425 kg	450 kg / 1.425 kg	378 kg / 1.988 kg	327 kg / 1.227 kg	327 kg / 1.465 kg	229 kg / 1.009 kg

## Swimspa Range



Creta is the most compact Swimspa on the market. It has a large bathing space and a complete hydromassage area. At 4 metres long and 2.3 metres wide, it is spacious but compact hot tub: an all-in-one product.

## Swimspa Creta

Our leading model



## Fitness, swimming and rowing

Turn your Swimspa into a health centre: do different exercises with the elastic bands, exercise your body in the rowing zone or comfortably swim inside it, using the pole and harness.

### BENEFITS

## Maximum Power and Performance

The Swimspa Creta is fitted with equipment that offers unbeatable performance. It is equipped with 54 jets, three massage massage pumps and a complete LED lighting system.







## A swimming pool for the whole year

The Swimspa Creta has a heating system that is perfect for maintaining the desired temperature throughout the year. Enjoy healthy bathing, fun times with your family or fitness sessions at home, with no limits.



# AVAILABLE APRIL 2021) IN PROCESS

Technical







Information				
mornacion				
	DUAL	MEDITERRANEA	CRETA	COMPACT
	74238	64414	67203	69128
General Specifications				
Dimensions (± 1 cm)	600 x 230 x 138	500 x 230 x 138	400 x 230 x 138	400 x 230 x 138
Positions (Seats / Loungers)	1 vertical + 4 (2 / 2)	4 (2 / 2)	4 (2 / 1 / 1)	1 vertical
Acrylic Colour				
,				
		44-White 59-Sterling	46-Azul Mármol	
Cabinet Colour			1000	
		Coastal Grey	Urban Grey	
Without Cabinet	Optional	Optional	Optional	Optional
Characteristics				
ECOSpa double thermal insulation	Optional	Optional	Optional	Optional
Bluetooth 4.1 audio system	Optional	Optional	Optional	Optional
Lumiplus chromatherapy LED	Yes	Yes	Yes	Yes
Stainless steel jets	Yes	Yes	Yes	Yes
Stainless steel bar	Yes	Yes	Yes	Yes
Blue Connect	Optional	Optional	Optional	Optional
Features				
Stainless steel jets	12+5 Turbo Jets / 30 Jets	27+5 Turbo Jets	54+4 Turbo Jets	16+5 turbo jets
Waterfalls		1	-	-
Headrests	3	2	3	-
Touch Panel	2	Principal + Auxiliary	Principal	Principal
Disinfection system	Ultraviolet	Ultraviolet	Ultraviolet	Ultraviolet
Chromatherapy	3 Leds / 5 Leds + Illuminated Accessories	5 Leds + Illuminated Accessories	5 Leds + Illuminated Accessories	5 Leds + Illuminated Accessories
Rowing Kit	Optional cod. 74496	-	Optional	-
Frame and Cover				
Heavy duty metal frame	Yes	Yes	Yes	Yes
Insulating base	Yes	Yes	Yes	Yes
Isothermal cover	Yes	Yes	Yes	Yes
Equipment				
Filtration pump	400 W + 200 W	400 W	400 W	400 W
Massage pump	3 x 2,2 kW / 3 HP + 2,2 kW /3 HP	3 x 2,2 kW / 3 HP	3 x 2,2 kW / 3 HP	3 x 2,2 KW / 3 HP
Electric heating	3 kW	3 kW	3 kW	3 kW
Electrical power and Capacity				
Low amp power required (W)	9.500 W	7.000 W	7.000 W	7.000 W
Power required (A) at 230 V	41,3 A	30,5 A	30,5 A	30,5 A
Voltage 230 V	Yes	Yes	Yes	Yes
Water capacity	7.000	8.500	6.000	6.000
Weight of hot tub (Empty/Full)	1.500 kg / 8.500 kg	1.177 kg / 9.677 kg	1.177 kg / 7.177 kg	1.150 kg / 7.150 kg





## Essential Range



## A hot tub with basic equipment

The Select E hot tub and the models in the Essential range provide a balance between performance, features and cost.

Hot tubs with a basic format, designed to offer the user a customised thermal system.





The Select E hot tub model has five seating positions and a fully-equipped lounger. A fully ergonomic model which provides a different massage in each of its positions. It has one waterfall for cervical massages and a complete reflexotherapy massage area where you can receive a full foot massage.

## Select E Hot Tub

Our leading model



## Ergonomics and design

BENEFITS

Its design allows your figure to comfortably adapt to each of the hot tub's position. The lounger and seats have been designed for your comfort, with smooth lines and the necessary depth and inclination for high-quality bathing.

### Silent filtration

The filtration circuit is composed of a silent filtration system and a separate circuit, allowing the hot tub's water to be continuously filtered and cleaned at a low cost. The pump's low power consumption allows long periods of filtration. As it is a silent pump, this can be done at any time of the day.









Technical Information				
	<b>SELECT E</b> 76894	EMOTION E 69122	EQUILIBRE E 73076	BALANCE E 74134
General Specifications	70054	07122	73070	74154
Dimensions (± 1 cm)	216 x 216 x 90	216 x 216 x 90	216 x 167 x 74	198 x 198 x 74
Positions (Seats / Loungers)	6 (5 / 1)	5 (3 / 2)	3 (1 / 2)	5 (3 / 2)
. estaens (seats / Leanigers)				5 (5 / 2)
Acrylic Colour	44-White 59-Sterling 72-Cameo Pearl	64-Pearl Shadow 46-Blue Marble 27-Silver	44-White	59-Sterling
Cabinet Colour	Graphite	Thunder	Infini	ty
Without Cabinet	Optional	Optional	Optional	Optional
Characteristics				
ECOSpa double thermal insulation	Optional	Optional	Optional	Optional
Bluetooth 2.1 audio system	Optional	Optional	-	Optional
Lumiplus chromatherapy LED	Optional (+2 LED)	Optional (+2 LED)	-	-
Stainless steel jets	Yes	Yes	Yes	Yes
Features				
Stainless steel jets	51	32	26	31
Air nozzles	-	12	-	12
Waterfalls	1	-	-	-
Headrests	3	3	3	3
Digital control panel	Balboa TP600	Balboa TP600	Balboa TP500	Balboa TP500
Disinfection system	Ozonator	Ozonator	Ozonator	Ozonator
Aromatherapy	-	-	-	-
Chromatherapy	1 LED	1 LED	1 LED	1 LED
Frame and Cover	Voc	Yes	Vos	Ves
Heavy duty metal frame Insulating ABS base	Yes Yes	Yes	Yes Yes	Yes Yes
Isothermal cover	Yes	Yes	Yes	Yes
Equipment	103	163	ics	103
Filtration pump	200 W	200 W	-	-
Massage pump	2 x 1,8 kW / 2,5 HP	1,8 kW / 2,5 HP	1,8 kW / 2,5 HP (2 Vel)	1,8 kW / 2,5 HP (2 Vel)
Air massage pump	-	400 W	-	400 W
Electric heating	3 kW	3 kW	3 kW	3 kW
Electrical power and Capacity				
Low amp power required (W)	3.780 W	3.400 W	3.400 W	3.400 W
Power required (A) at 230 V	16,8 A	14,6 A	14,6 A	14,6 A
Voltage 230 V	Yes	Yes	Yes	Yes
Water capacity	930	930	780 l	935
Weight of hot tub (Empty/Full)	327 kg / 1.257 kg	327 kg / 1.257 kg	307 kg / 1.087 kg	246 kg / 1.181 kg



## Inground Range



A model designed for six people, with one lounger and five seats. Each position with unique hydromassage options. The hot tub allows you to enjoy a complete hydromassage circuit.

This hot tub for private use can be built into the ground or into decking. This model has a high-performance filtration system with a sand filter.

## Thalassa E Inground

Our leading model

### BENEFITS

### A spa

Enjoy each of the hot tub's positions. Whether you are seated or lying down, you'll find a different hydromassage option in each part of the hot tub. Relax and feel the comfort that you get from the foot massage. The option of enjoying a hydromassage and the temperature of the water will make this space a thermal paradise.



One of our aims is to ensure that the soft shapes of hot tubs are perfectly moulded to the user's body. This model is shaped pleasantly for full-body comfort. Easy to access and with various depths to allow every user to find the right place for them.



## Outstanding filtration

The filtration system's sand filter ensures excellent water filtration, so that your hot tub is always clean.



Technical






recrimear			
Information			• • • •
	EVOLUTION 70 INGROUND	THALASSA E INGROUND	RONDA 30
	49722	78678	49859
General Specifications			
Dimensions (± 1 cm)	233 x 233 x 90	216 x 216 x 90	Ø205
Positions (Seats / Loungers)	5 (3 / 2)	6 (5 / 1)	5 (5 / -)
Water capacity	1.610	980	780
Empty hot tub weight	378 kg	330 kg	307 kg
Full hot tub weight	1.988 kg	1.310 kg	1.445 kg
Cabinet Colour	44-White 59-Sterling	72-Perla Cameo 64-Pearl Shadow	46-Azul Mármol 27-Silver
Characteristics			
Number of jets	56	28	20
Air nozzles	16	16	10
Waterfall	-	-	-
Headrests	3	3	-
Touch Panel	Principal + Auxiliary	Ī	1
Chromatherapy LED spotlights	1 LED	1 LED	1 LED
Stainless steel jets	Yes	Yes	Yes
Stainless steel bar	-	-	-
Frame and Cover			
Metal frame	Yes	Yes	Yes
Insulating ABS base	Yes	Yes	Yes
Isothermal cover	Yes	Yes	Yes
Compact kit			
Code	49849CE000	41993CE000	41993CE000
Filter	Ø 500	Ø 500	Ø 500
Filtration pump	0,6 Kw	0,6 Kw	0,6 Kw
Massage pump	2 x 2,2 Kw / 3 HP	1 x 1,8 Kw / 2,5 HP	1 x 1,8 Kw / 2,5 HP
Air massage pump	900 w	900 w	900 w
Electric heating	3 Kw	3 Kw	3 Kw
Ozonator	Optional	Optional	Optional
Low amp power required (W)	5.920 W	3.600 W	3.600 W
Power required (A) at 230 V	25,7 A	15,7 A	15,7 A
Voltage 230 V	230 V o 400 V III	230 V o 400 V III	230 V o 400 V III



## Commercial Range



## High-quality finish

Each of the hot tubs in the Commercial range is manufactured with the finest materials to ensure the product's performance in your business.

## Systems with added value

The hot tubs in the Commercial range not only offer the customer a product designed for hydromassages. With its LED lighting options, it can be used as a genuine chromatherapy treatment centre.

### Professional filtration

The Commercial hot tubs' filtration systems are designed for intensive product use. The size of each pump ensures greater durability and reliability. Filtration is performed by professional filtration pumps and sand filters, in order to comply with the most stringent regulations.



The Olympia model hot tub is designed for highly demanding public facilities. It is the perfect model for anyone who wants to offer their customers a high-quality massage by providing a large bathing space with different positions.

## Olympia Hot Tub

Our leading model



## Technical Information















	TOKYO 70	OLYMPIA	ROMA	COLISEUM	ODISEA 20	VERONA	MIRAGE 40 E
	53990	73587	40769	20141	45709	70550	44630
General Specifications							
Dimensions (± 1 cm)	340 X 240	365x280	Ø 300	Ø 297	Ø 230	228 x 228	Ø 250
Positions (Seats / Loungers)	7 (6 / 1)	12 (12 / -)	9 (9 / -)	10 (10 / -)	5 (5 / -)	5 (3 / 2)	6 (6 / -)
Water capacity	2.200	2,490	2.290	1.944	1.120	1.200	1.450
Empty hot tub weight	502 kg	373 kg	310 kg	224 kg	163 kg	147 kg	353 kg
Full hot tub weight	2.702 kg	2,863 kg	2.600 kg	2.168 kg	1.283 kg	1.347 kg	1.763 kg
Colour shell finish	44-\	White 46-Blue Marble 59-S	sterling	44-White 59-St	terling 72-Cameo Pearl 64-Pea	rl Shadow 46-Blue Marble	A02 A72
Characteristics							
Number of jets	58	16	18	16	8	24	25
Air nozzles	21	16	18	18	10	12	12
Colour jets	lnox	White	White	White	White	White	lnox
Headrests	2	-	-	-	-	-	-
Waterfall	Optional	-	-	-	-	-	-
Spotlight	Yes	Optional	Yes	Optional	Optional	Yes	Yes
Chromatherapy LED spotlights	4 LED	Optional 1 LED	Optional 1 LED	Optional 1 LED	Optional 1 LED	Optional 1 LED	Yes 1 LED
Metal frame	Yes	Yes	Yes	Yes	Yes	Yes	Yes
Isothermal cover	Optional	Optional	Optional	Optional	Optional	Optional	Optional
Piezoelectric push buttons	3	2	2	2	2	2	2
Compact kit	Kit 75 3M	Kit 75 2M	Kit 75 2M	Kit 75 2M	Kit 50/75	Kit 75 2M	Kit 75 2M
Surge tank							
Surge tank	2.000 l.	2.000 l.	2.000 l.	1.000 l.	1.000 l.	1.000 l.	1.000 l.
Hot tub filtration system	43639		16412		04015	16	5412
Filter	Ø 650	Ø 650	Ø 650	Ø 650	Ø 500	Ø 650	Ø 650
Filtration pump	0,82 Kw	0,82 Kw	0,82 Kw	0,82 Kw	0,60 Kw	0,82 Kw	0,82 Kw
Massage pump (P1)	2 x1,81Kw+2,7 Kw	2 x 1,81 Kw	2 x 1,81 Kw	2 x 1,81 Kw	1,4 Kw	2 x 1,81 Kw	2 x 1,81 Kw
Blower pump	1,3 Kw	1,3 Kw	1,3 Kw	1,3 Kw	1,3 Kw	1,3 Kw	1,3 Kw
Electric heating	6 Kw	6 Kw	6 Kw	6 Kw	6 Kw	6 Kw	6 Kw
Ozonator	Optional	Optional	Optional	Optional	Optional	Optional	Optional
Water/water heat exchanger 20 Kw	Optional	Optional	Optional	Optional	Optional	Optional	Optional
Push Buttons / Control	Piezoelectric	Piezoelectric	Piezoelectric	Piezoelectric	Piezoelectric	Piezoelectric	Piezoelectric
Low amp power required (W)	14.485 W	11.760 W	11.802 W	11.802 W	9.362 W	11.802 W	11.760 W
Power required (A)	27,5 A	18,9 A	18,9 A	23 A	18,1 A	18,9 A	18,9 A
Voltage	400 V III	400 V III	400 V III	400 V III	400 V III	400 V III	400 V III





info@astralpool.com www.astralpool.com