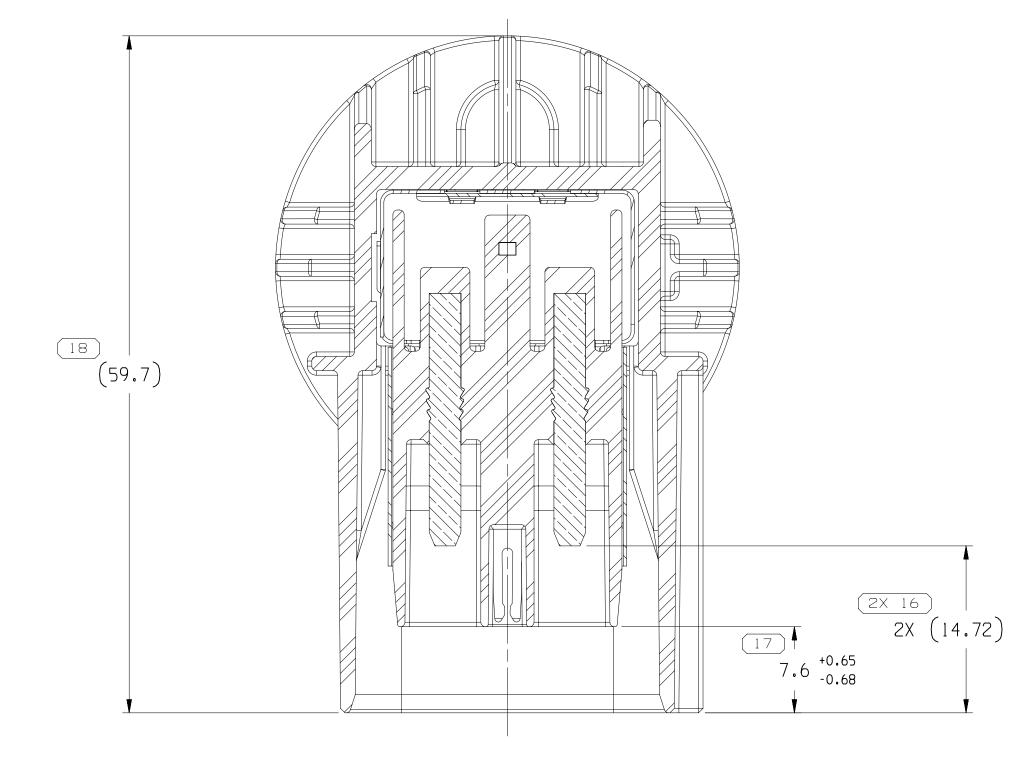
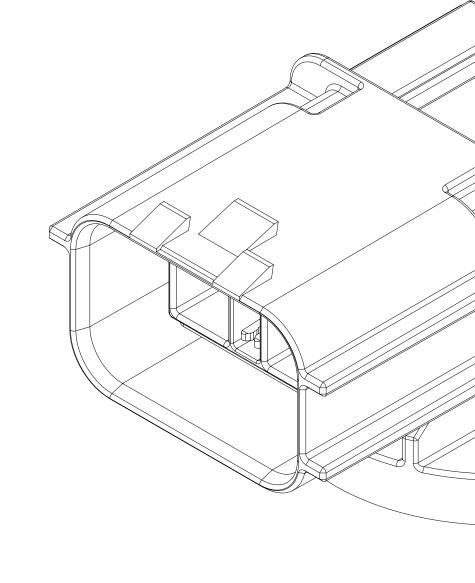


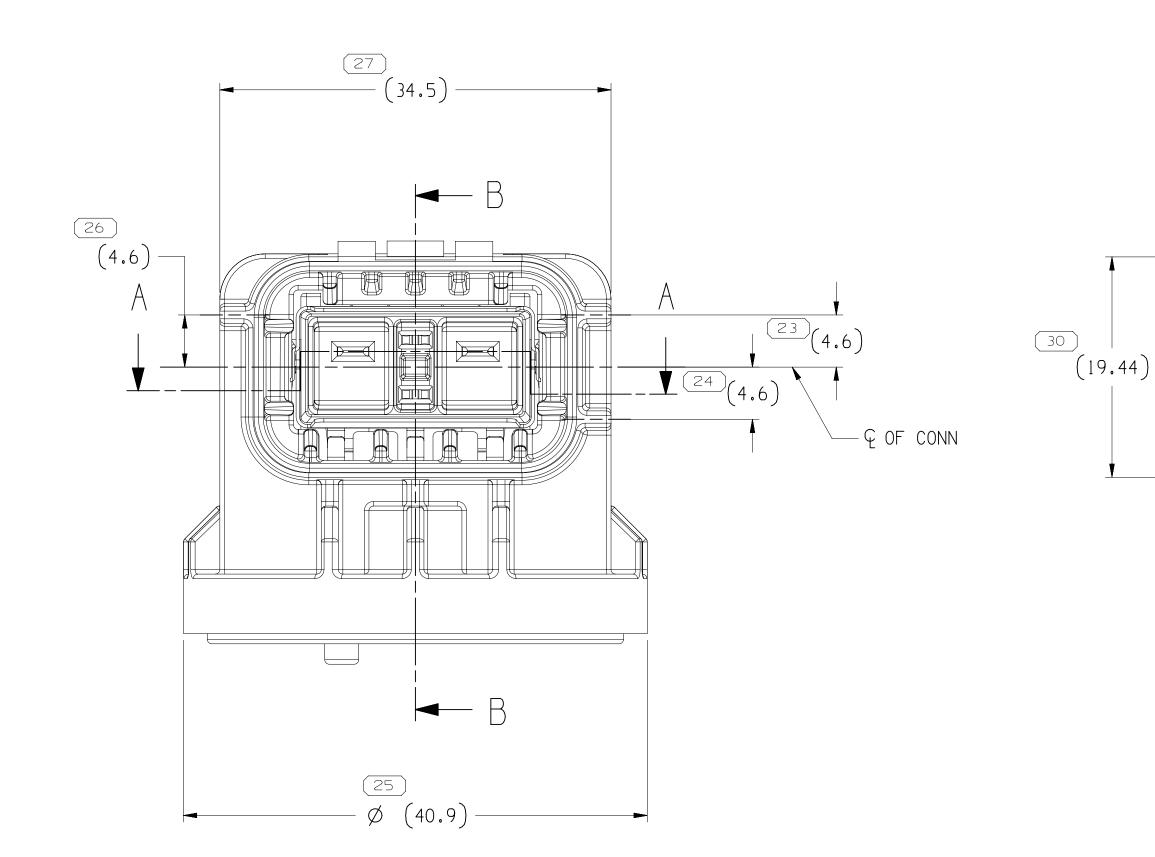
A DIMENSION WITHOUT AN INSPECTION REPORT SYMBOL DOES NOT REQUIRE INSPECTION. IT MAY BE CONTROLLED ON THE INDIVIDUAL COMPONENT DRAWING.

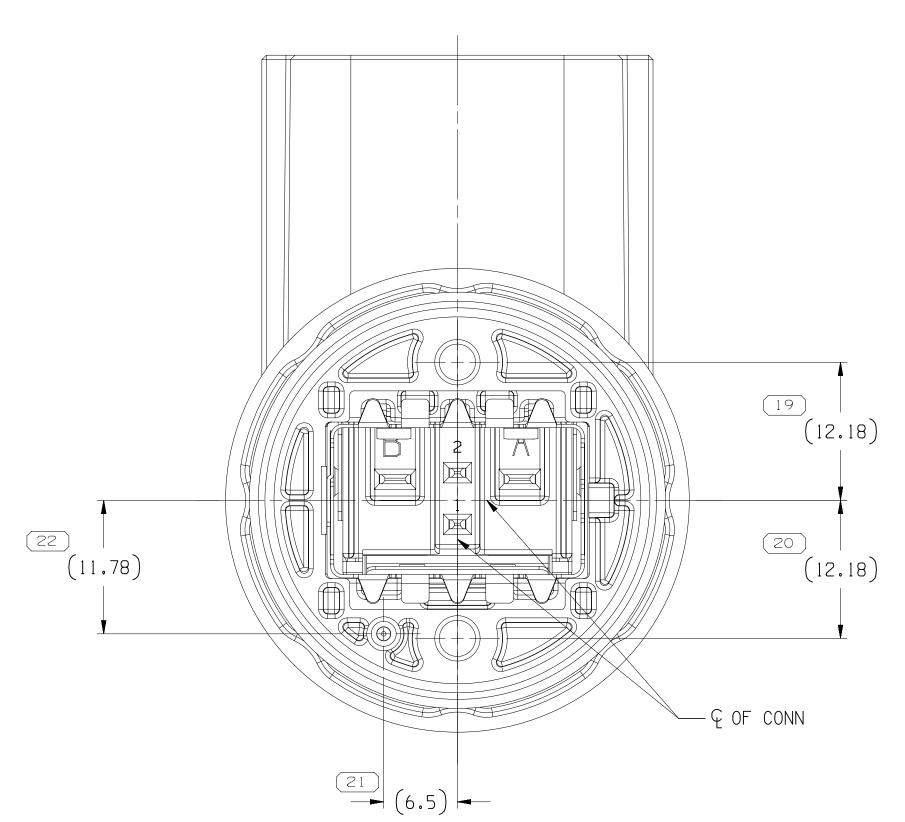
SYMBOL DEFINITION

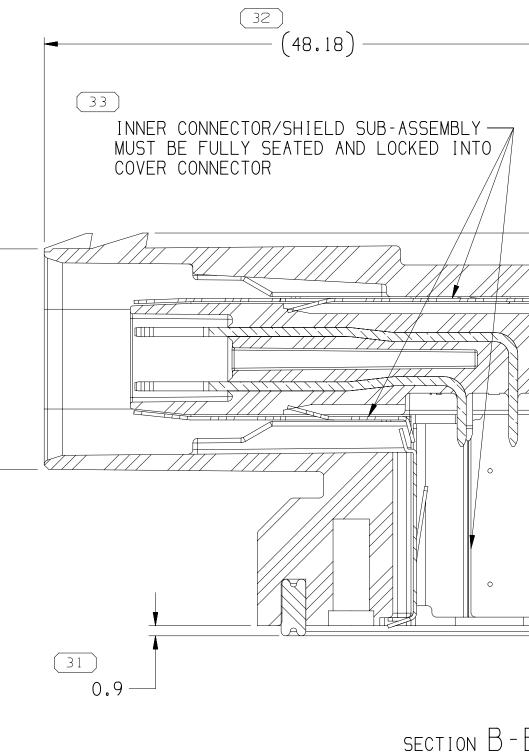


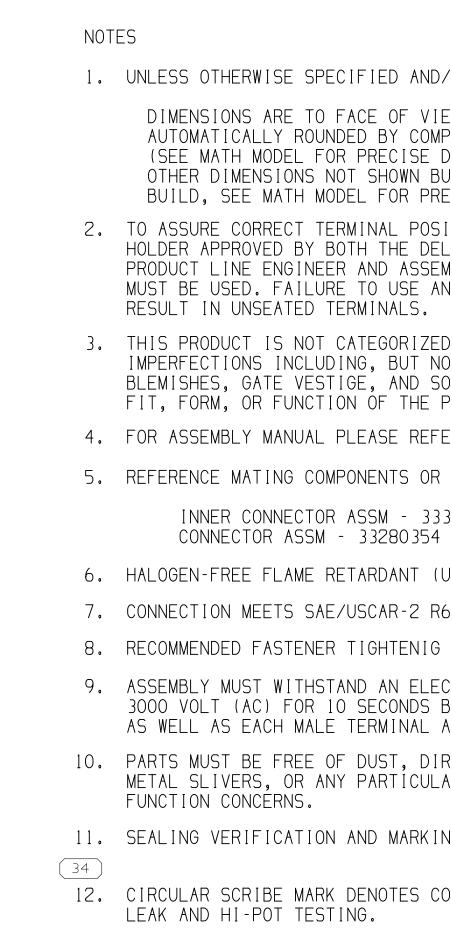
section A-A











3336176	33336182	33336183	33336181	33336180	1 3954092
CONN	SHIELD 1	SHIELD 2	SHIELD 3	I NNER CONN	SEAL CONN
	1 1		10	9	

5 III NITION	5	MISSING S	4 Symbols	DWG STATUS	ZONE	REVISION HISTORY	AUTH DR	APVDAPVD
PORT SYMBOL MAY BE	TOTAL NO OF INSPECTIONS REQUIRED	48 NO MIS		DATE STG REV N/P 29MY17 R 01 - 30N017 R 01 AA	- WAS PE376480	0 AND RELEASED PD RETARDANT NOTE	436721 API	1 2
NT DRAWING.	REQUIRED LAST NO.			03JL18 R 01 AB	- ADDED "REQU "FASTENER T	IREMENT SAE/USCAR" & IGHTENING TORQUE" NOTE AN	440 326 JG	
	USED	34		160C18 R 02 -	- ADDED NOTES	_ EXPLODED ASSEMBLY VIEW #9-12, DIM #34, SCRIBE L "CONN" TO THE LATEST REV	_ABEL 441269 CGI	D CGD LES
				26JL19 R 02 AA	- UPDATED PAR	T AVAILABILITY	444075 JG	0 LES LES
								K
		JK						
								H
-ASSEMBLY								
								G
		X 29) (28						<
		3X (31.8) TYP						
								F
		¥_	¥					_
SECTION B-B								
SECTION D D								E
E SPECIFIED AND/	/OR INDICATED:							_
	EW SHOWN AND PUTER FOR INSPECTION DIMENSIONS). FOR ALL							
ONS NOT SHOWN BU Th Model For Pre	JT REQUIRED FOR TOOL ECISE TOOL PATH DATA	- A .						
BY BOTH THE DEL GINEER AND ASSEM	ITION, AN ELECTRICAL _PHI PACKARD NORTH A MBLY TOOLING BUSINES N APPROVED TEST HOLD	AMERICA 55 UNIT						
TED TERMINALS. NOT CATEGORIZED	D AS AN APPEARANCE I	ITEM, MINOR						_
VESTIGE, AND SC	OT LIMITED TO, FLOW OFT FLASH THAT DO NO PART ARE PERMISSIBLE	DT AFFECT THE	1_EN.					
NUAL PLEASE REFE 3 COMPONENTS OR	ER TO P/N 33387263. EQUIVALENT:							C
ECTOR ASSM - 333 ASSM - 33280354	341079			A LINE DRAWN THROUG	H A PART NUMBER	• A P '	ΤΙΥ・	
	JL94 V-0) POLYESTER 5 FEB 2013 T_; V_; S			A LINE DRAWN THROU INDICATES THAT PHYSICAL PAU FOR ORDERING. PART NUMBERS THAT DO NOT H. THAT PHYSICAL PARTS ARE AV.		CONNECTIC Warre	DN SYSTEMS EN, OH . ALL RIGHTS RESERVED.	
TENER TIGHTENIG	TORQUE 2 +/- 0.3 NE	EWTON-METERS.		CONTACT APTIV SALES TO ASS OF PARTS. DWG TYPE		THIS DRAWING IS THE PROPERT CONFIDENTIAL INFORMATION. THE UTILIZATION OF THIS DOCUMENT OR AS COMMUNICATION OF ANY CONT	Y OF APTIV AND CONTAINS REPRODUCTION, DISTRIBU ITS RELATED CAD MATH DA ENT TO OTHERS. WITHOUT	S APTIV JTION AND ATA, AS WELL EXPRESS
FOR 10 SECONDS B	CTRICAL HI-POT TEST BETWEEN SHIELD TERMI AND THE SHIELD CAN.			STYLE VOLUME (CM ³)	DISTR CODE	DR	, IS PROHIBITED.	DATE
	RT, CARDBOARD FIBER, ATE THAT MAY CAUSE F					APVD1 ALAIN PREVOST APVD2 ALAIN PREVOST APVD3 EDUARDO DIAZ A	29	<u>MY17</u> <u>MY17</u> <u>MY17</u>
	NG REQUIRED PER ES-A	A-755.		THIS DOCUMENT IS IN ACCORE AS AMENDED BY THE GM GLOB/ TOLERANCING ADDENDUM-2001 FEATURES MAY BE GAGED SEP/	SEPARATE PATTERNS OF	CONTENT PER A	NCERN AND RECYCLED APTIV 10949001	
MARK DENOTES CC TESTING.	ONNECTOR ASSEMBLY PA	ASSED		ALL DIMENSIONS ARE IN MIL		SEE CHART		
			NSITIVE DIMENSION	REFERENCE		DRAWING NAME		
		DIMENSIONS ENCLOSED I REFERENCE DIMENSIONS	AND NO TOLERANCE			ASM CONN 2 M 2	80 HEADER SLD	
		30 > 70 > 100 > 150 >	CHART E1 200 >250 >300 250 300 400		DO NOT SCALE	DRAWING NUMBER	1078	REV N/P

33341078-CUS01-S01/02AA Date: 26-Jul-19 Time: 13:34:34 .07262019.13:33.181pass.nor