

DWG STATUS

DATE | STG | REV | N/P | CHG

01JA18 R 01 - - 35151169 - RELEASED PART DRAWING

13FE18 R 02 - - ALL PARTS - (6.97) WAS 6.97,
ADDED "PRE-STAGE" LABEL ON DIM #6
AND UPDATED "CPA" LABEL

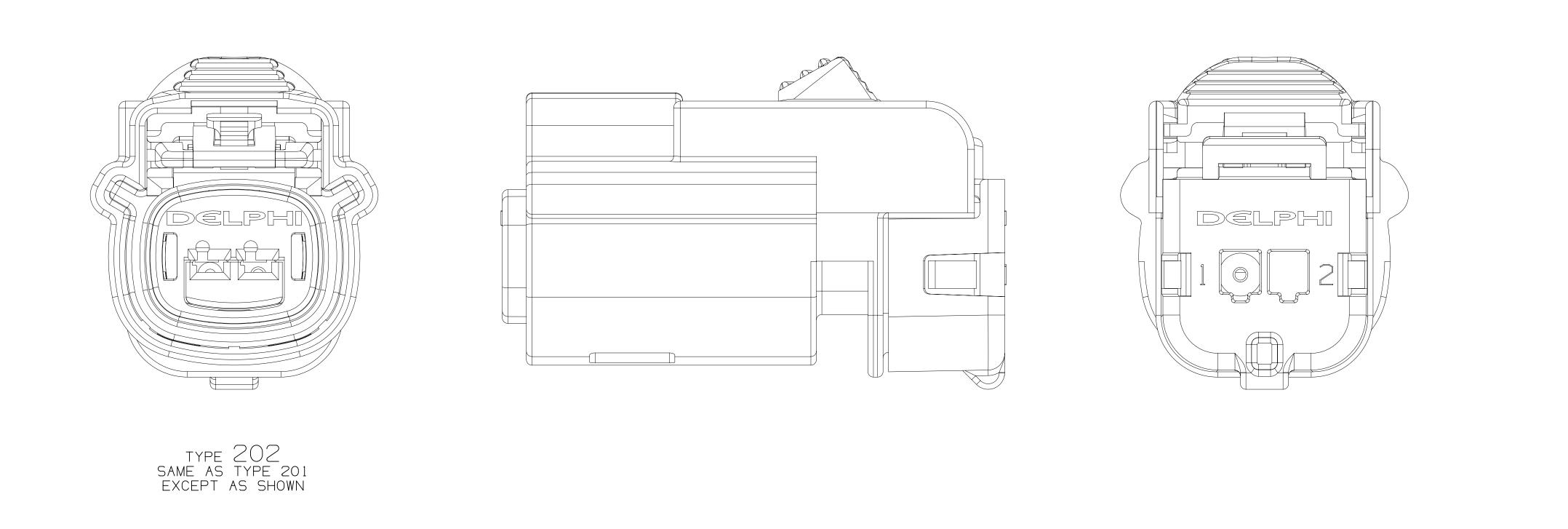
ALL PARTS - UPDATED PDM ATTRIBUTES

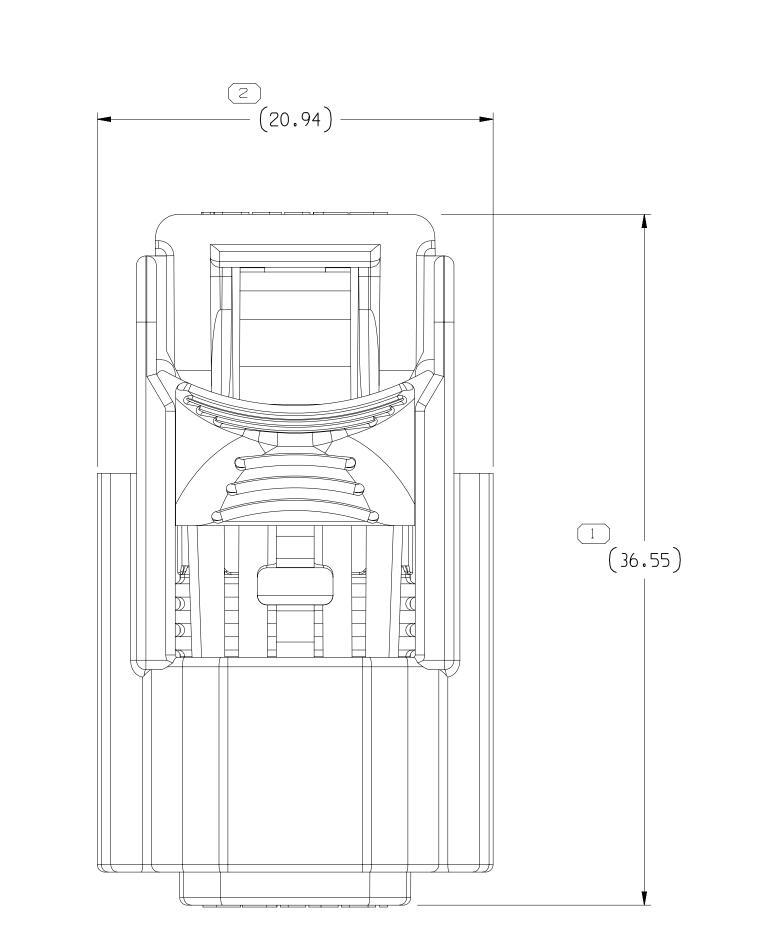
33314786 - WAS ON SHT 1; ALL PARTS - ADDED "OPEN CAVITY VERSIONS" AND "ASSEMBLIES WITHOUT CPA" NOTES

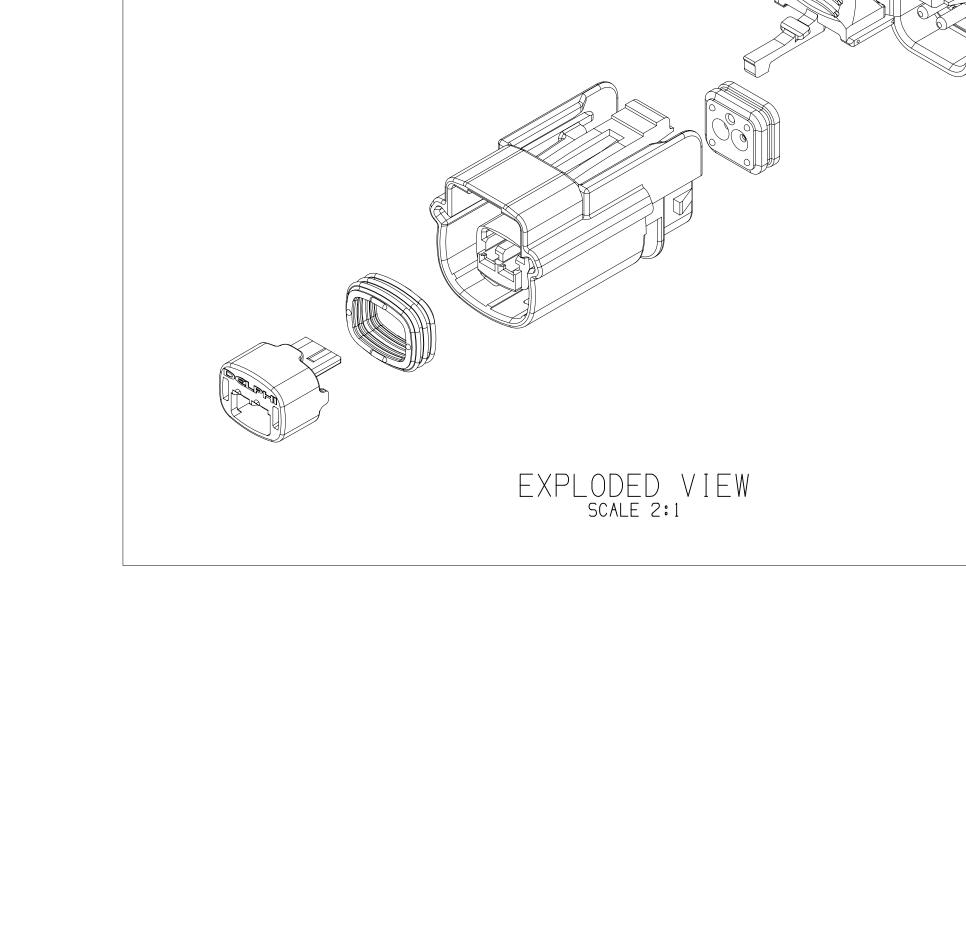
MISSING SYMBOLS

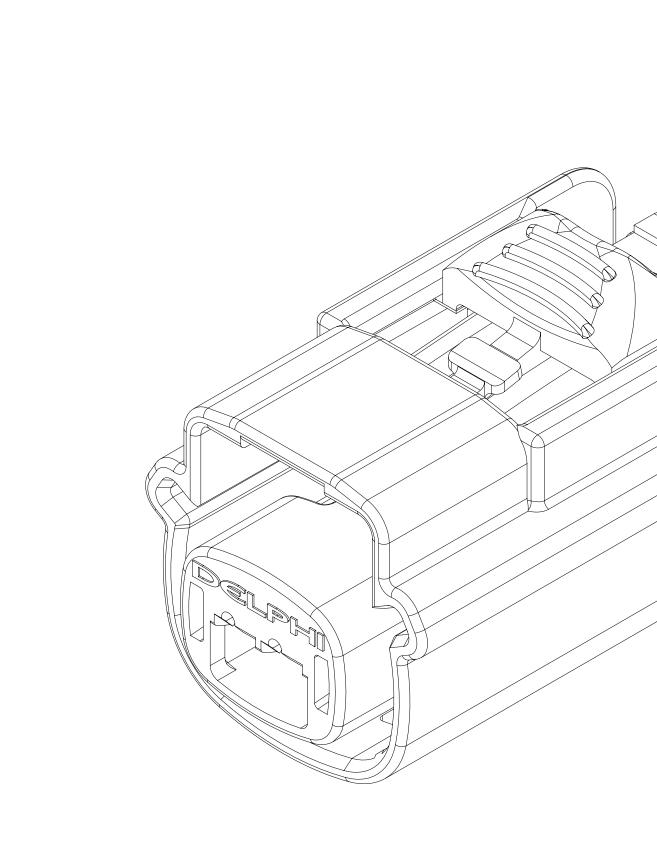
NO MISSING SYMBOL NUMBER

TOTAL NO OF INSPECTIONS REQUIRED



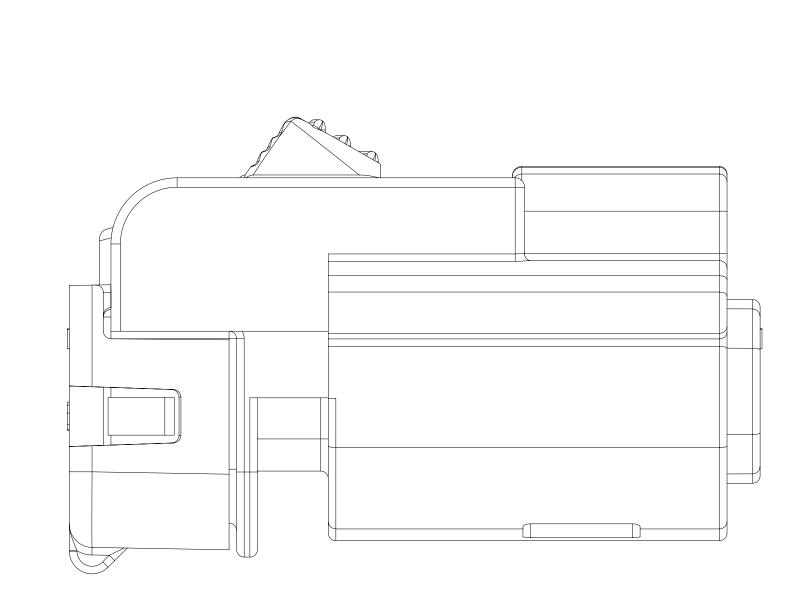


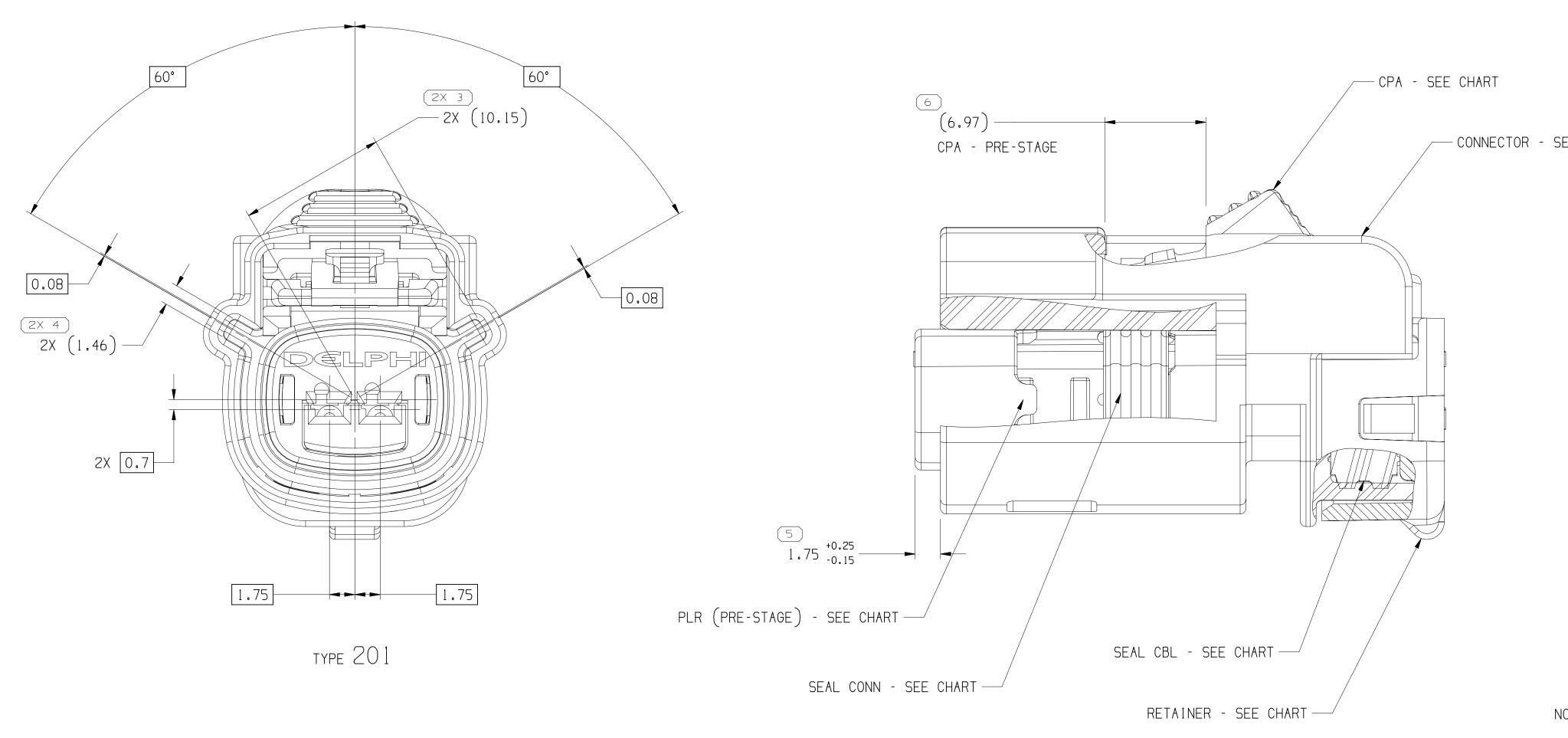


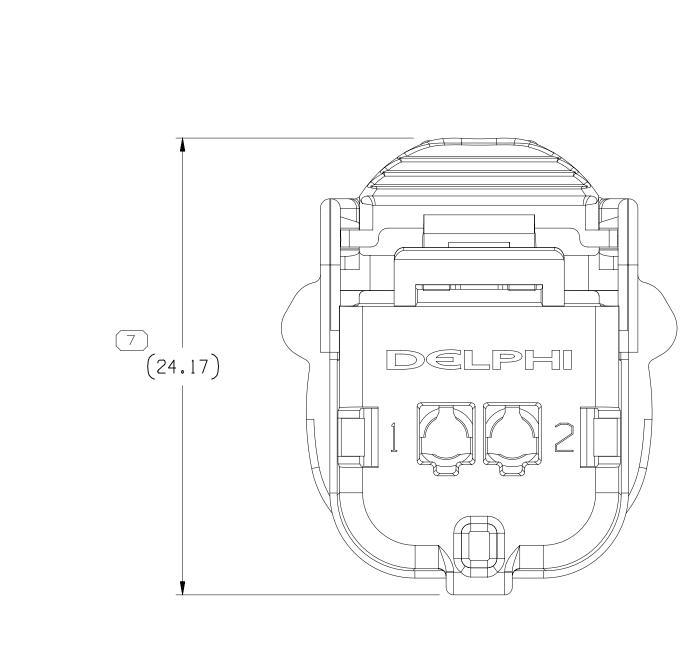


SYMBOL DEFINITION

A DIMENSION WITHOUT AN INSPECTION REPORT SYMBOL DOES NOT REQUIRE INSPECTION. IT MAY BE CONTROLLED ON THE INDIVIDUAL COMPONENT DRAWING.







1. UNLESS OTHERWISE SPECIFIED AND/OR INDICATED: DIMENSIONS ARE TO FACE OF VIEW SHOWN AND AUTOMATICALLY ROUNDED BY COMPUTER FOR INSPECTION (SEE MATH MODEL FOR PRECISE DIMENSIONS). FOR ALL OTHER DIMENSIONS NOT SHOWN BUT REQUIRED FOR TOOL BUILD, SEE MATH MODEL FOR PRECISE TOOL PATH DATA. 2. PART IS MANUFACTURED TO GEOMETRIC TOLERANCES. CENTERLINE DIMENSIONS ARE FOR REFERENCE ONLY. 3. SEALING CODE 4 - DESIGN WILL MEET REQUIREMENTS OF SAE/USCAR-2 CONNECTOR SYSTEM ENVIRONMENTAL TEST FLOWCHART

- (PRESSURE/VACUUM AND SUBMERSION). 4. THIS PRODUCT IS NOT CATEGORIZED AS AN APPEARANCE ITEM, MINOR IMPERFECTIONS INCLUDING, BUT NOT LIMITED TO, FLOW MARKS, COLOR
- BLEMISHES, GATE VESTIGE, AND SOFT FLASH THAT DO NOT AFFECT THE FIT, FORM, OR FUNCTION OF THE PART ARE PERMISSIBLE PER EANP\_4-3\_CS\_01\_EN.
- 5. FOR APPLICATION DATA SEE THE INDIVIDUAL APPLICATION DRAWINGS.
- 6. FOR ALL OPEN CAVITY VERSIONS SEE SHEET 1. 7. FOR ASSEMBLIES WITHOUT CPA SEE DRAWING 15532339.

| 33314786 | 02 | AB | 202 | 15514565 | 15514587 | 15514588 | 15514563 | 15535367 | 15519096 | 35151169 | 02 | AB | 201 | 15514565 | 15514587 | 15514588 | 15514563 | 15514581 | 15519096 15519096 A

SIZE SCALE FRAME NO SHEET NO STG REV N/P A1×3 5:1 2 0F 2 2 0F R 04 -