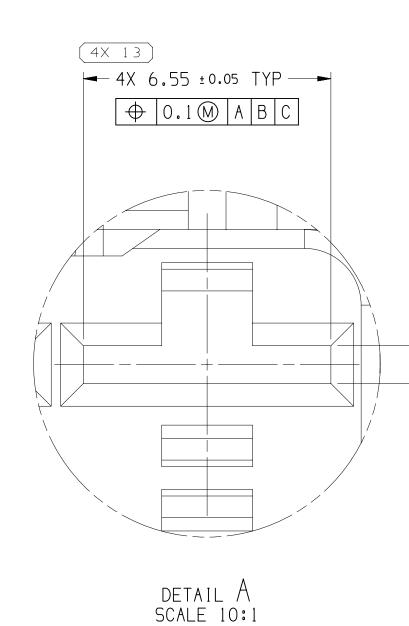
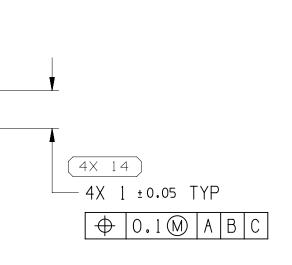
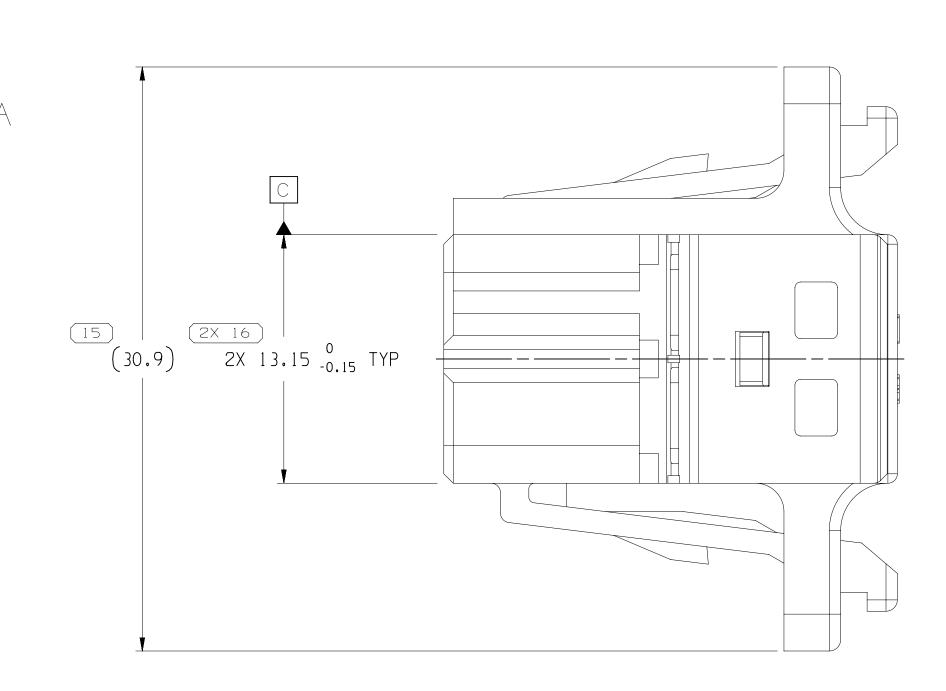


SYMBOL DEFINITION A DIMENSION WITHOUT AN INSPECTION REPORT SYMBOL DOES NOT REQUIRE INSPECTION. IT MAY BE CONTROLLED ON THE INDIVIDUAL COMPONENT DRAWING.









NOTES

1. UNLESS OTHERWISE SPECIFIED AND/OR INDICATED:

- DIMENSIONS ARE TO FACE OF VIEW SHOWN AND AUTOMATICALLY ROUNDED BY COMPUTER FOR INSPECTI (SEE MATH MODEL FOR PRECISE DIMENSIONS). FOR OTHER DIMENSIONS NOT SHOWN BUT REQUIRED FOR TO BUILD, SEE MATH MODEL FOR PRECISE TOOL PATH DA
- 2. THIS PRODUCT IS NOT CATEGORIZED AS AN APPEARANCE IMPERFECTIONS INCLUDING, BUT NOT LIMITED TO, FLOW BLEMISHES, GATE VESTIGE, AND SOFT FLASH THAT DO FIT, FORM, OR FUNCTION OF THE PART ARE PERMISSIB
- 3. CORPORATE BRAND TO BE APPLIED TO PRODUCT DESIGN F LATEST REVISION OF ESD S1085201.
- 4. FOR APPLICATION DATA SEE THE INDIVIDUAL APPLICATI

		11	•	10 9		8		7	6	5
	PART NO	REV	N/P	MATERIAL SPECIFICATION AND COLOR	TYPE	VOLUME CM3				±0.15 ±0.
-	33136690	03	AA	POLYESTER COMPOUND BLACK	101	3.152				FROM > 0 > 20 TO 20 30
	33136691	03	AA	POLYESTER COMPOUND GRAY	102	3.152				DIMENSIONAL RANG
	_ 35279715_	02	AA	POLYESTER_COMPOUND_BLACK	103	3.020				
	35279716	02	AA	POLYESTER COMPOUND GRAY	104	3.020				
							1			

	6 INITION	5		4 MISSING SYMBOLS	DWG	<u>3</u> Status			2	1 	
	PORT SYMBOL May be	INSPECTIONS	41		19AP15 R	01 -	CHG -	ALL PARTS -	RELEASED "PSD" WAS #7 AND RELOCATED	429408	1 2 KYT KYT JRV
			19					ALL PARTS -	DIM #15 WAS 30.9	+ +	
								ADDED 35279 ADDED VIEWS	9715 & 35279716; 5 For Type 103 & 104 AND	+ +	
				~	19N019 R	07 -	-			550529 I	LXA LXA DJS
8 MOLENTS:     9 MOLENTS:											
4 THE CALLS:     SHOW AND     SHOW AND CHEME     SHOW AND CHEME AND     SH											
4 THE CALLS:     SHOW AND     SHOW AND CHEME     SHOW AND CHEME AND     SH			$\nearrow$								
• . ВО СЯ ЦИ:     (************************************											
4 THE CALLS:     SHOW AND     SHOW AND CHEME     SHOW AND CHEME AND     SH											
4 THE CALLS:     SHOW AND     SHOW AND CHEME     SHOW AND CHEME AND     SH											
• . ВО СЯ ЦИ:     (************************************											
5 10 ° C 470 :       Star C 470											
5 10 ° C 470 :       Star C 470											
C PECALE/       SPECALE/											
B RELATE:     SIGN 30, 10 ROBS     ST REPORTS:     ST REPORTS: <td></td>											
Image: State of the											
C NEICALE/       9901 AD											
100 CAP5: 30 MASS 2 55 - 604.  100 CAP5: 30 MASS 2 55 - 604.  100 CAP5: 30 MASS 2 55 - 604.  100 CAP5: 100											
R INDICATED:     C INDICATED:											
8 MOLENTS:     9 MOLENTS:											
• . ВО СЯ ЦИ:     (************************************											
К ИМИСЛЬИ       УРОВ ЛО- СК.       К ИМИСЛЬИ       УРОВ ЛО- СК.       К ИМИСЛЬИ       УКОВИНСКИ И ПОЛИКИИ       К ИМИСЛЬИ       УКОВИНСКИ И ПОЛИКИИ       К ИМИСЛЬИ       УКОВИНСКИ И ПОЛИКИИ       К ИМИСЛЬИ       К ИМИСЛЬ											
N. MOLGATES:       Science Address Science											
E NOICATED: Second AND			RAISED OWN.								
SHOWN AND ER FOR INSPECTION EWSTONELTS FOR ALL REQUIRED FOR TOOL SE TOOL PARTICIPATION OF AND A THE SECOND OF AND A THE SECOND OF AND A THE SE TON OF AND A THE SECOND OF AND A THE S											
SHOWN AND ER FOR INSPECTION ENSIONS. FOR ALL REQUIRED FOR TOOL SE TOOL PART DATA. S AN APPEARANCE ITEM, WINOR LUMITED TO, FLOW MARKS, COLOR FLASH TEAT DO NOT AFFECT THE IT ARE PERMISSIBLE PER DPNP-4.7-CS-01. PRODUCT DESIGN PER VIDUAL APPLICATION DRAWINGS. VIDUAL APPLICATION DRAWINGS. MILESS SCIENTIFIC DIRECTOR MILESS MILESS SCIENTIFIC DIRECTOR MILESS MILESS MILESS MILESS SCIENTIFIC DIRECTOR MILESS MILESS											
SHOWN AND TER FOR INSPECTION TENSION, FOR ALL RECUIRED FOR TOOL SE TOOL PATH DATA. S AN APPEARANCE LITEN, MINOR LIMITED TO, FLOW MARKS, COLOR T-LASH THAT DO NOT AFFECT THE TARE PERMISSIBLE PER DPN-4.7-CS-01. PRODUCT DESION PER VIDUAL APPLICATION DRAWINGS. VIDUAL APPLICATION DRAWINGS. (0) PROTECTION DRAWINGS. (0) PROTECTION DRAWINGS. (0) PROTECTION DRAWINGS. (0) PROTECTION DRAWINGS. (0) PROTECTION DRAWINGS. (0) PROTECTION DRAWINGS. (1) PROTECTION DRAWINGS. (2) PROTECTION DRAWINGS. (2) PROTECTION DRAWINGS. (2) PROTECTION DRAWINGS. (2) PROTECTION DRAWINGS. (2) PROTECTION DRAWINGS. (3) PROTECTION DRAWINGS. (4) PROTECTION DRAWINGS. (4) PROTECTION DRAWINGS. (4) PROTECTION DRAWINGS. (4) PROTECTION DRAWINGS. (4) PRO											
SHONN AND TER FOR INSPECTION (ENSION): FOR ALL REQUIRED FOR TOOL SE TOOL PATH DATA.   Image: State of the state of th											
SHOWN AND TER FOR INSPECTION TERNSTORE, FOR ALL REQUIRED FOR TOOL SSE TOOL PAIL DATA. SS AN APPEARANCE LIEM, MINOR LINITED FOR TOOL SSE TOOL PAIL DATA. SS AN APPEARANCE LIEM, MINOR LINITED FOR TOOL TELASH THAT DO NOT AFFECT THE RT ARE PERMISSIBLE PER DPNP-4, 7-05-01. PRODUCT DESIGN PER IVIDUAL APPLICATION DRAWINGS. IVIDUAL AP											
TER. FOR INSPECTION   Versions: // receive fragment instance   Image: Second and the	SHOWN AND										
AS AN APPEARANCE ITEM, MINOR LIMITED TO, FLOW MARKS, COLOR LIMITED TO, FLOW MARKS, COLOR TELEASH THAT DO NOT AFFECT THE TARE PERMISSIBLE PER DPNP-4,7-CS-01. PRODUCT DESIGN PER IVIDUAL APPLICATION DRAWINGS. PRODUCT DESIGN PER IVIDUAL APPLICATION DRAWINGS. IVIDUAL APPLICA	TER FOR INSPECTION MENSIONS). FOR ALL REQUIRED FOR TOOL	_			Α			MRED			•
INTERPRETATION DRAWINGS.   INTERPRETATION	AS AN APPEARANCE I LIMITED TO, FLOW	ITEM, MINOR MARKS, COLOR			FOR ORDERING. PART NUMBERS TH. THAT PHYSICAL P.	AT DO NOT HA ARTS ARE AVA	.VE A LINE P ILABLE FOR	RESENT INDICATE ORDERING.	CONNECTION SYST Chennai, India COPYRIGHT 2015 APTIV. ALL R	TEMS I Ights reserve	ED.
IVIDUAL APPLICATION DRAWINGS.	RT ARE PERMISSIBLE	E PER DPNP-4.7-CS-(	01.		OF PARTS. DWG TYPE			L I I Y	THIS DRAWING IS THE PROPERTY OF AP CONFIDENTIAL INFORMATION. THE REPROD UTILIZATION OF THIS DOCUMENT OR ITS REL/ AS COMMUNICATION OF ANY CONTENT TO ( AUTHORIZATION, IS PRO	TIV AND CONTA JCTION, DISTF ATED CAD MATH DTHERS, WITHO HIBITED.	
UNLESS OTHERWISE SPECIFIED UNLESS OTHERWISE SPECIFIED THIS DOCUMENT IS IN ACCORDANCE WITH ASKE VIA.5M-1994 AS AMENDED BY THE GM RIDBAL DIMENSIONING AND TOLERANCING ADDENDIAU-2001, SEPARATE PATTERNS OF FEATURES MULE DIMENSIONS AND DENDIAU-2001, SEPARATE PATTERNS OF FEATURES WILL DIMENSIONS ARE IN MILLIMETERS ALL DIMENSIONS ARE IN MILLIMETERS DIMENSIONS ENCLOSED IN () INDICATE REFERENCE DIMENSIONS AND NO TOLERANCE LITIES AND ESTANCES OF CONCERN AND RECYCLED CONTENT PER APTIV 10949001 MATERIAL SEE CHART DIMENSIONS ENCLOSED IN () INDICATE REFERENCE DIMENSIONS AND NO TOLERANCE LITIES AND ESTANCES OF CONCERN AND RECYCLED THIRD ANGLE PROJECTION DIMENSIONAL RANGE IMMI FROM 20 20 30 70 100 150 200 250 300 400 TO 150 200 250 300 400 TOLERANCE DIMENSIONAL RANGE IMMI FROM 20 20 30 70 100 150 200 250 300 TO 150 200 250 300 400 THIRD ANGLE PROJECTION					VOLUME (CM <sup>3</sup> )	\RT	DISTR CODE		APVDI YAMIR TELLEZ APVD2 YAMIR TELLEZ	1	20AP15 20AP15
IO PROCESS SENSITIVE DIMENSION REFERENCE MATERIAL SEE CHART   IO PROCESS SENSITIVE DIMENSION REFERENCE   DIMENSIONS ENCLOSED IN () INDICATE REFERENCE DIMENSIONS AND NO TOLERANCE LIMITS ARE ESTABLISHED REFERENCE   DIMENSIONAL RANGE (MM) CHART EI FROM > 0 > 00 > 150 > 200 > 250 > 300 + 400   FROM > 0 > 00 > 150 > 200 > 250 > 300 + 400					THIS DOCUMENT I	IS IN ACCORD	ANCE WITH AS	SME V14 5M-1994	APVD3 JOSE RAUL VENEGAS APVD4 APVD5 SUBSTANCES OF CONCERN /	AND RECYCL	20AP15
IO   PROCESS SENSITIVE DIMENSION   REFERENCE   PREFERENCE   DAME     DIMENSIONS ENCLOSED IN () INDICATE REFERENCE DIMENSIONS AND NO TOLERANCE LIMITS ARE ESTABLISHED   THIRD ANGLE PROJECTION   DO NOT SCALE   TAXI CONN 4 F CTS 630     DIMENSIONAL RANGE (MM)   CHART EI FROM 20 20 30 70 100 150 200 250 300 100 150 200 250 300 400   THIRD ANGLE PROJECTION   DO NOT SCALE   Do NOT SCALE   DRAWING NUMBER					REFERENCES.			-ATTERNS OF RDLESS OF DATUM	CONTENT PER APTIV	10949001	
DIMENSIONAL RANGE (MM) FROM > 0 > 20 > 30 > 70 > 100 > 150 > 200 > 250 > 300 TO 20 30 70 100 150 200 250 300 400 TO 20 30 70 100 100 100 100 100 100 100 100 100			( D I RE	/		MRE IN MILL	TIMETERS		TAXI CONN 4 F CT	S 630	
$\pm 0.15 \pm 0.2 \pm 0.3 \pm 0.4 \pm 0.5 \pm 0.6 \pm 0.8 \pm 1 \pm 1.2$		FROM     > 0     > 20     20 <t< td=""><td>MM) &gt; 30 &gt; 70 70 100 NCE UNLESS</td><td>CHART E &gt;100 &gt;150 &gt;200 &gt;250 &gt;300 150 200 250 300 400 OTHERWISE SPECIFIED</td><td></td><td>ON</td><td>SCALE</td><td></td><td>33248(</td><td>DT6</td><td>STG REV N/P</td></t<>	MM) > 30 > 70 70 100 NCE UNLESS	CHART E >100 >150 >200 >250 >300 150 200 250 300 400 OTHERWISE SPECIFIED		ON	SCALE		33248(	DT6	STG REV N/P

## $\bigwedge$ $\bigcap$