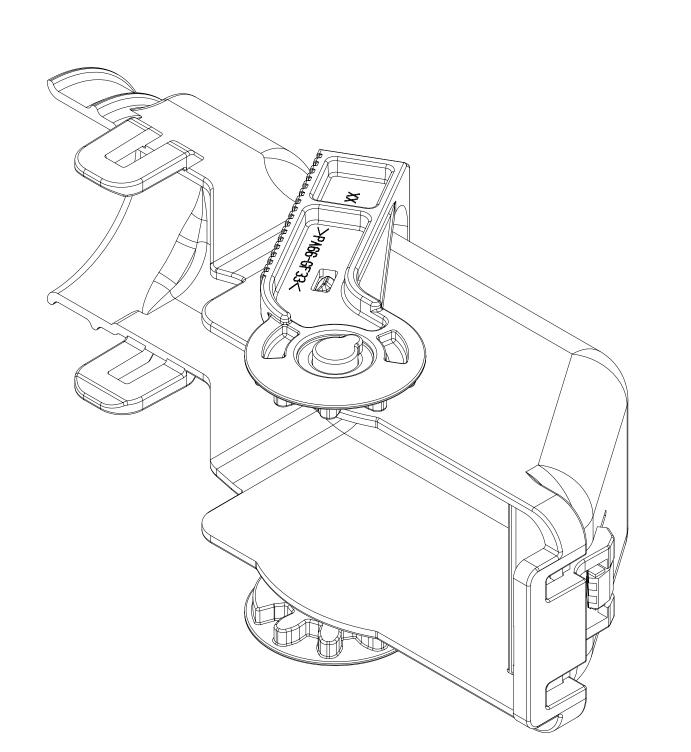
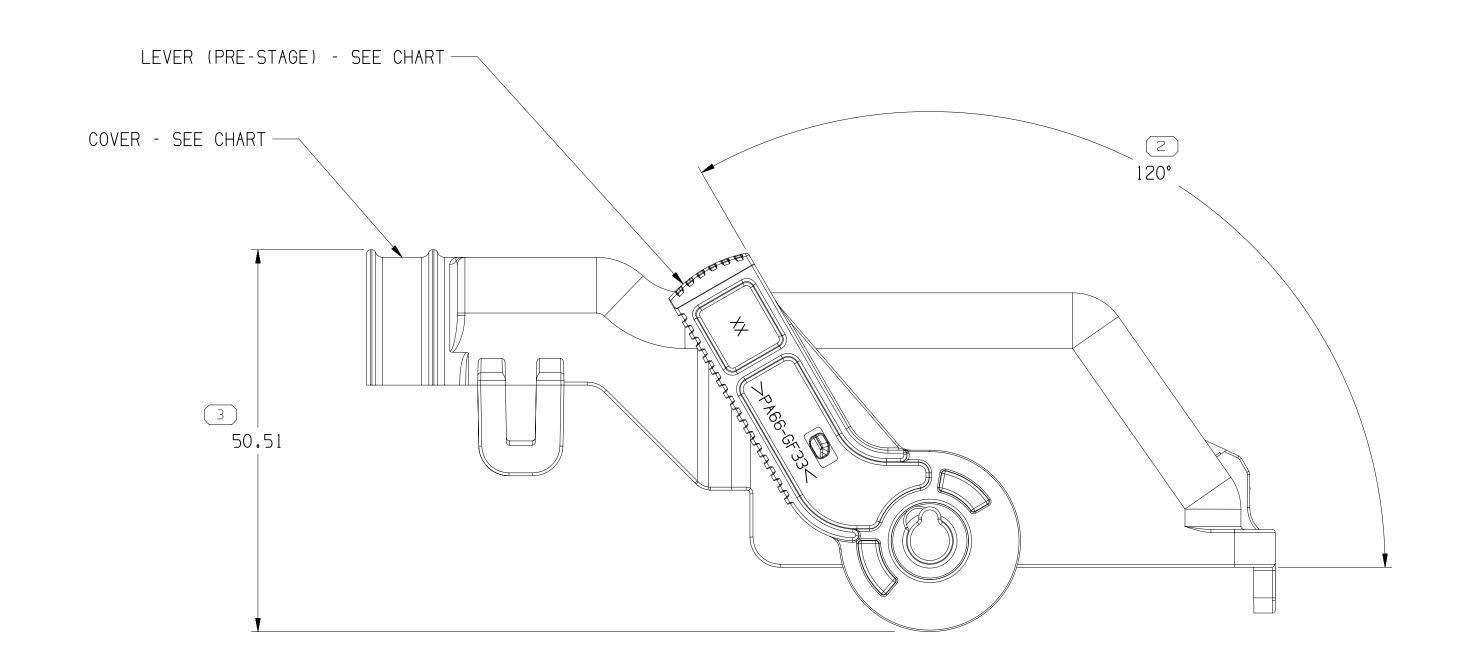
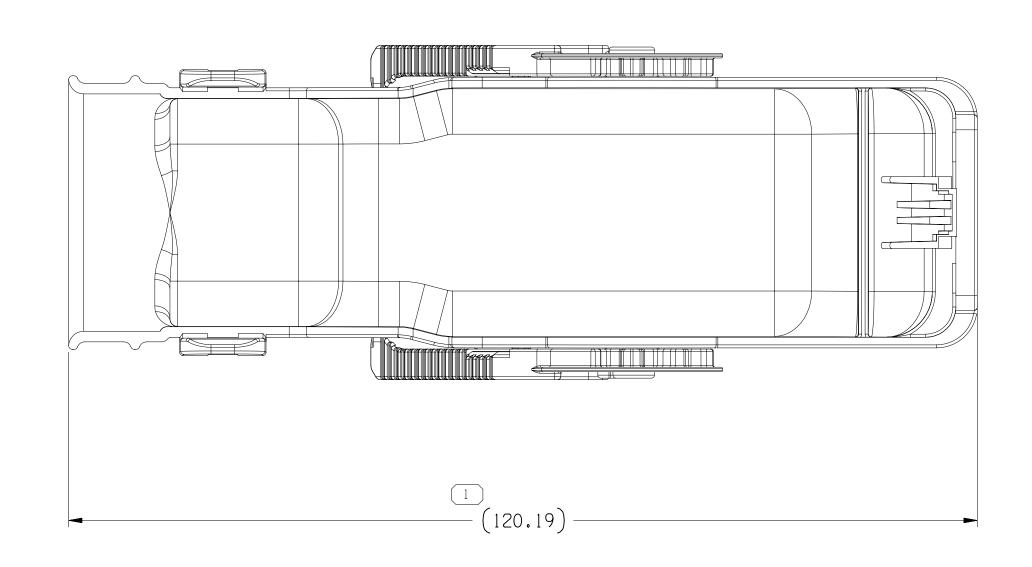
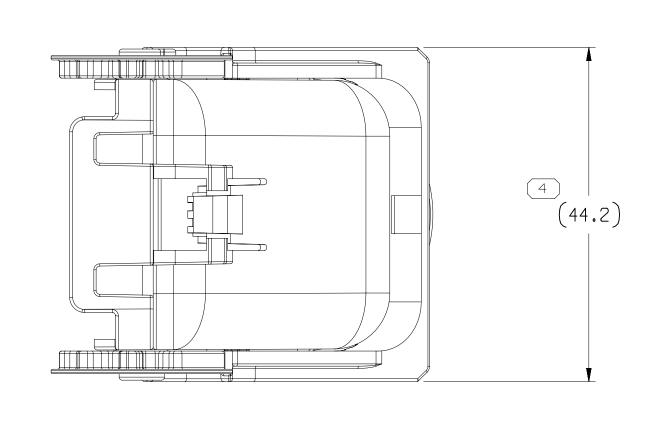
SYMBOL DEFINITION		•	MISSING SYMBOL
A DIMENSION WITHOUT AN INSPECTION REPORT SYMBOL  DOES NOT REQUIRE INSPECTION. IT MAY BE CONTROLLED ON THE INDIVIDUAL COMPONENT DRAWING.	TOTAL NO OF INSPECTIONS REQUIRED	4	NO MISSING SYME NUMBER
	LAST NO. USED	4	

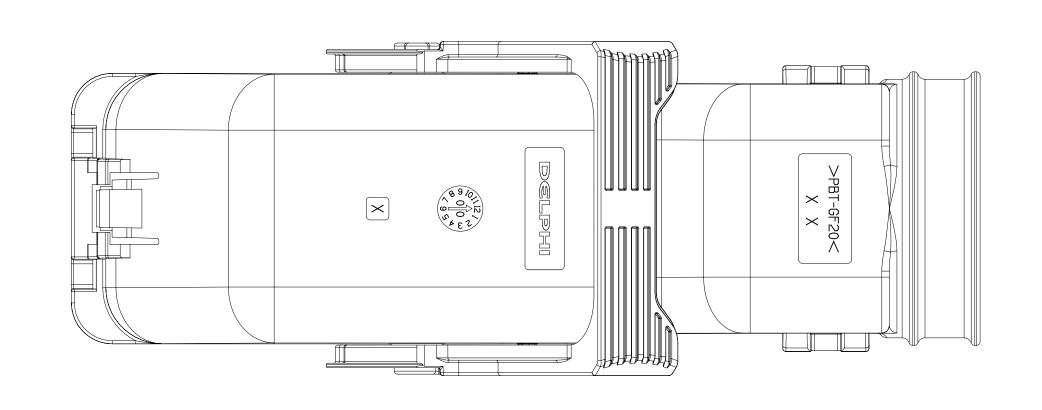
				3				2					
30LS	DWG STATUS					ZONE	REVISION HISTORY		AUTH	ND	APVD	A DVE	
	DATE	STG	REV	N/P	CHG	ZUINE	WEA1210N H1210N1					1	// V L
/MBOL	22SE15	R	01	ı	ı			1591 - WAS SEPARATE DRAWING A 73779 - RELEASED PART DRAWING	ND	430398	RRR	RRR	TKS
	25MY16	R	02	-	ı		REVI	SED GRAPHICS		433085	SM	SM	TKS
	15N018	R	03	-	1		3311	1591 - UPDATED PART AVAILABIL	ITY	441596	KRK	KRK	KST
	29N018	R	04	-	-		3327	73779 - UPDATED PART AVAILABIL	ITY	441739	SM	RRR	KST
	20MY21	R	05	1	ı		ALL	PARTS - REVISED GRAPHICS		553821	VS	K۷	TKS











NOTES

1. UNLESS OTHERWISE SPECIFIED AND/OR INDICATED:

DIMENSIONS ARE TO FACE OF VIEW SHOWN AND AUTOMATICALLY ROUNDED BY COMPUTER FOR INSPECTION (SEE MATH MODEL FOR PRECISE DIMENSIONS). FOR ALL OTHER DIMENSIONS NOT SHOWN BUT REQUIRED FOR TOOL BUILD, SEE MATH MODEL FOR PRECISE TOOL PATH DATA.

- 2. THIS PRODUCT IS NOT CATEGORIZED AS AN APPEARANCE ITEM, MINOR IMPERFECTIONS INCLUDING, BUT NOT LIMITED TO, FLOW MARKS, COLOR BLEMISHES, GATE VESTIGE, AND SOFT FLASH THAT DO NOT AFFECT THE FIT, FORM, OR FUNCTION OF THE PART ARE PERMISSIBLE PER DPNP-4.7-CS-01.
- 3. REFERENCE MATING COMPONENTS OR EQUIVALENT:
  - TAXI ASM CONNECTOR 33111404
- 4. THIS ASSEMBLY MUST BE SHIPPED AS SHOWN.
- 5. THIS ASSEMBLY WAS DESIGNED WITHOUT CPA.

	PART NUMBERS THAT DO NOT HAVE A LINE PRESENT INDICATE THAT PHYSICAL PARTS ARE AVAILABLE FOR ORDERING.
	CONTACT APTIV SALES TO ASSURE AVAILABILITY OF PARTS.
	DWG TYPE PART DRAWING
	STYLE
OR HE 4.7-CS-01.	VOLUME (CM³)  DISTR CODE
	UNLESS OTHERWISE SPECIFIED  THIS DOCUMENT IS IN ACCORDANCE WITH ASME Y14.5M-1994 AS AMENDED BY THE GM GLOBAL DIMENSIONING AND TOLERANCING ADDENDUM-2001. SEPARATE PATTERNS OF FEATURES MAY BE GAGED SEPARATELY REGARDLESS OF DATUM REFERENCES.
N/A PROCESS SENSITIVE DIMENSION	ALL DIMENSIONS ARE IN MILLIMETERS  REFERENCE
DIMENSIONS ENCLOSED IN ( ) INDICATE REFERENCE DIMENSIONS AND NO TOLERANCE LIMITS ARE ESTABLISHED	
DIMENSIONAL RANGE (MM)	THIRD ANGLE PROJECTION  SCALE
TOLERANCE UNLESS OTHERWISE SPECIFIED  ±0.15 ±0.2 ±0.3 ±0.4 ±0.5 ±0.6 ±0.8 ±1 ±1.2  ANGULAR TOLERANCE ±2°	USE MATH ON NX
5 4	3

A LINE DRAWN THROUGH A PART NUMBER INDICATES THAT PHYSICAL PARTS ARE NOT AVAILABLE FOR ORDERING.

• A P T I \	<b>/</b> •
CONNECTION SYSTEMS  Chennai, India COPYRIGHT 2015 APTIV. ALL RIGHTS R	ESERVED.
THIS DRAWING IS THE PROPERTY OF APTIV AND CONFIDENTIAL INFORMATION. THE REPRODUCTION, UTILIZATION OF THIS DOCUMENT OR ITS RELATED CA AS COMMUNICATION OF ANY CONTENT TO OTHERS, AUTHORIZATION, IS PROHIBITED	DISTRIBUTION AND D MATH DATA, AS WELL WITHOUT EXPRESS
	DATE
DR	
APVD1 R.RAMASWAMY	21SE15
APVD2 R.RAMASWAMY	21SE15
APVD3 TURNER KEVIN.S	22SE15

]	APVDZ R.RAMASWAMY	215E15
	APVD3 TURNER KEVIN.S	22SE15
SPECIFIED	APVD4	
TH ASME Y14.5M-1994	APVD5	
SIONING AND ATE PATTERNS OF REGARDLESS OF DATUM	SUBSTANCES OF CONCERN AND RE CONTENT PER APTIV 109490	
	MATERIAL SEE DRAWING	

PRAWING NAME

TAXI ASM COV CONN

DRAWING NUMBER

33273779	03   -	33273778	33273775	VO VO
33111591	03 -	33111589	33111396	NON-VO
PART NO	REV N/P	COVER	LEVER	REMARKS